## flathold Swiss designed climbing holds



#### Index

Ho	lds		Volumes	
029	Lucha Libre	4	V.07 Borderline	5.
028	Creature of Comfort	13	V.06 Golden Leaves	5
027	Electric Flavour	30	V.05 Tsunami	5
026	Damage Control	35	V.04 Thunderbirds	5
025	Tokyo 2020	43	V.03 Elliot Master	5
022	Schmarotzer	49	V.02 Superstar	6
010	Frog	52	V.01 Revival	6
			Technical data	
			Specificities	6:
			Colors	6
			Info	
			Contact	6

Impressum

65



## Lucha Libre


CM 10 20

029.01

Hold 1
Size XXXL
Difficulty Moderate
Reference 029.01




Holds






Hold 1
Size XXL
Difficulty Hard
Reference 029.04

Holds 6 Lucha Libre






Holds



029.09




9 Lucha Libre



Holds 5
Size M
Difficulty Moderate
Reference 029.10

029.11

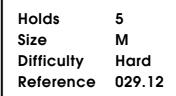


Holds 10 Lucha Libre











Holds 11 Lucha Libre



## Creature Comfort


CM 10 20

Holds


028.01




Hold XXXL **Difficulty** Easy Reference 028.01




Holds 14 Creature of Comfort




Holds 15 Creature of Comfort





Holds 17

**Creature of Comfort** 








**Creature of Comfort** 







Holds 21 Creature of Comfort





Hold 1
Size XXXL
Difficulty Hard
Reference 028.20

Holds 23 Creature of Comfort



Hold 1 Size XXXL Difficulty Hard Reference 028.22

Holds 24 Creature of Comfort



Hold 1
Size XXL
Difficulty Easy
Reference 028.26

Holds 25 Creature of Comfort



Hold 1 Size XXL Difficulty Hard Reference 028.32

Holds




028.38




Holds 3
Size M
Difficulty Hard
Reference 028.38




Holds 3
Size M
Difficulty Hard
Reference 028.39





# Electric Flavour






Holds 30 Electric Flavor

### 027.15 Holds 5 Size Moderate Difficulty Reference 027.15


31


Holds


027.16




Electric Flavor







#### 027.41



#### 027.42



**Electric Flavor** 



## Damage Control



026.02




Hold 1 Size XXL Difficulty Hard Reference 026.02





Holds 36 Damage Control






Damage Control










**Damage Control** 




Holds 5
Size S
Difficulty Hard
Reference 026.18


### 026.19




39








**Damage Control** 





5

Reference 026.23


XS

Hard


Holds

Difficulty


Size







## 026.27




Holds 41 Damage Control




# **TOKYO 2020**






Holds 43 Tokyo 2020







Tokyo 2020




025.14




Holds 45 Tokyo 2020







025.17




025.18




**Tokyo 2020** 



### 025.20



025.21




Holds 5
Size XS
Difficulty Hard
Reference 025.21

Holds 47 Tokyo 2020




# Schmarotzer





49

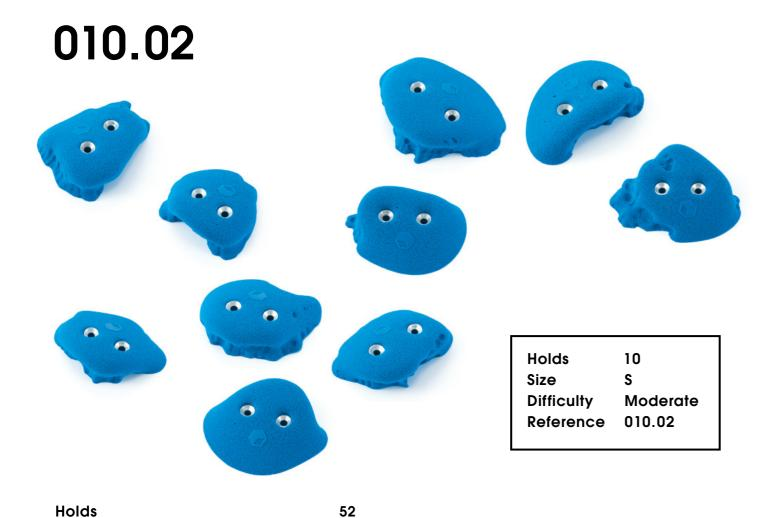


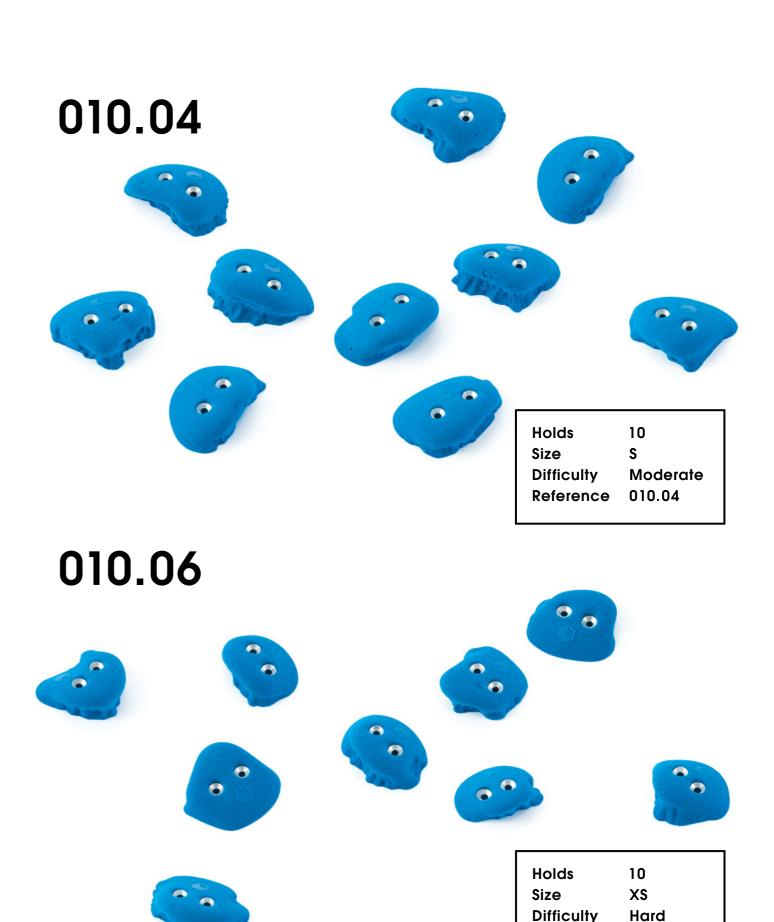
Holds 50 Schmarotzer



# Frog








Reference

010.06

Frog


# Bigfoot



53 95

Holds

002.06



**Big Foot** 

# Baby Trash



019.01





54

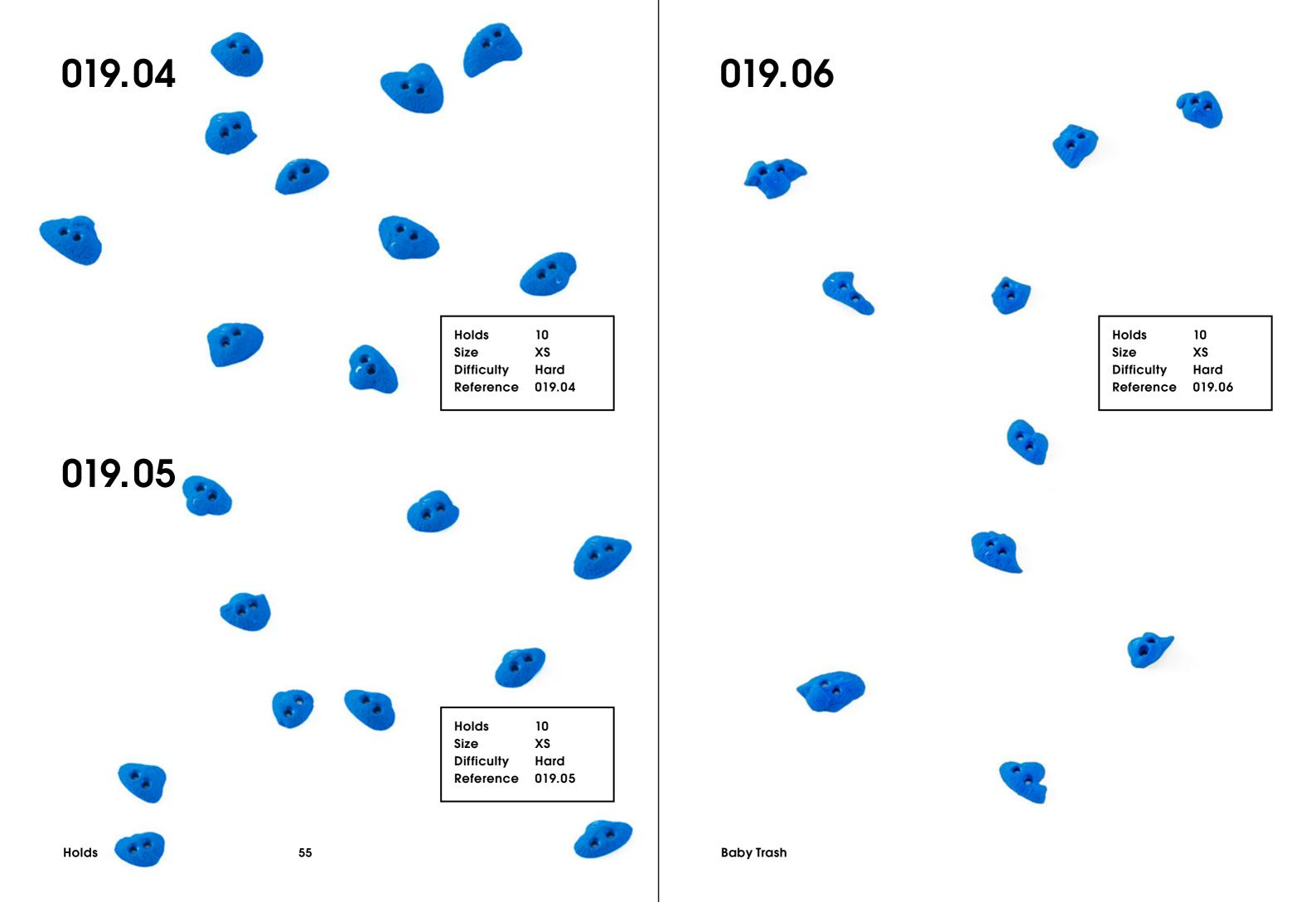


Holds 10
Size XS
Difficulty Hard
Reference 019.01

**Baby Trash** 










# Borderline





M 10 20

**Volumes** 

57

Borderline



58

Volumes







V.07.05 M

Borderline

# Golden Leaves







Volumes

59

V.06.01


# Tsunami







# Thunder-birds







# Eliot Master





# Superstar






Superstar

# Revival



64



Revival

### **Technical data**



#### Material

Flathold holds are made out of polyurethane resin. Polyurethane ensures a better resistance to impacts as well as to damage due to screw tightening, an advantage that polyester cannot provide. We use a first-rate type of polyurethane and we carefully control every single hold at every stage of the production. Therefore, we are able to offer a product of top quality that has a long lifespan both on indoor and outdoor climbing walls.



#### **Attachment system**

All Flathold hold types (except some special ones from the screw-on range) are fitted with a double attachment system. This way, it is possible to use M10 screws with both conic and cylindrical heads. This double system has been specifically designed to guarantee a stable and resistant attachment.

Most Flathold holds are equipped with an extra attachment system using wooden screws. This innovation allows the attachment to be of prime solidity and prevents the hold from turning. We advise our customers to always use wooden screws in order to make sure the attachment is optimal.



#### **Hollow back**

Most of the holds from size L up are excavated. We have designed a made-tomeasure counter-shape for each of these holds in order to make them lighter. This way, it is easier to handle the larger holds while assembling and removing routes or boulders.

#### **Maintenance**

When holds are screwed onto a wall and regularly used, it is common for magnesia and rubber from climbing shoes to dirty them. In the long term, this can affect the grip quality of the grain. We advise our customers to clean holds before using them again and to check their condition after a long period of use.



#### Plugs

Certain of our larger holds have a screw-in cap for the bolthole. Laurent Laporte devised this system exclusively for Cheeta holds and Flatholds to avoid the use of the bolthole for fingers thus optimising the use of the designed grip. It screws into large threads on the inside of the bolthole and can easily be tightened by hand or with a coin. Additional caps in packs of 15 are available in all the colours in our catalogue.




#### **Volumes**

Flathold volumes are made of a mix of polyester resin and fiberglass that is then covered with quartz sand to get a fine texture with good friction. This process allows for very thin, light and strong shapes. The volumes are attached with standard wood screws, but we recommend using flatheads to preserve the flange. The volumes are available in four different colors.

Flathold 65 Specificities

### Holds colors



### **Volumes colors**





### Contact

#### Flathold Sàrl

Rue de Soleure 25 CH – 2740 Moutier info@flathold.com flathold.com 0041 78 811 00 15

# **Impressum**

#### **Pictures**

Antal Thoma (Studio)
antalthoma.ch
Jonas Chapuis (Workshop)
brionebouldering.com

#### Text

Josette Seydoux Joseph Barnes (Translation)

### **Graphic design**

Vincent Delachaux Jérôme Konrad structo.ch



